Fairfield Garden Hose Bin Instructions Model # 5858

MIS045 r2



PACKAGE CONTENTS: 1x Bin and 1x Lid

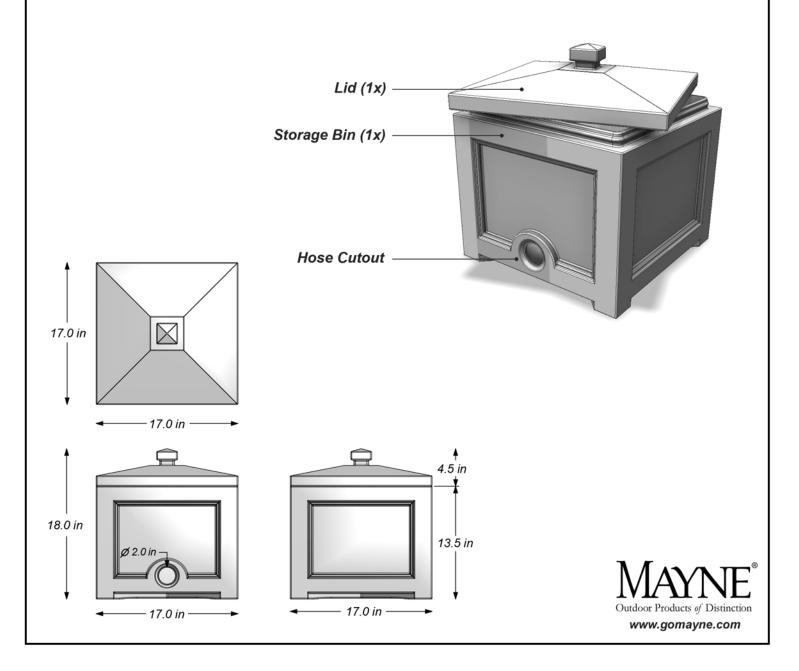
MATERIAL: Polyethylene

IMPORTANT NOTES:

• The Fairfield Hose Bin is designed to hold up to 100 feet of garden hose (garden hose not included)


To clean the product, for best results use a soap solution and high-pressure water
The molded polyethylene construction is designed to withstand cold temperatures but you may wish to winter store the hose bin in a shed or garage to offer the best protection from extreme cold.

In the event of missing or defective parts, please email customerservice@gomayne.com or call our customer service department toll free at 866-363-8834 (available Monday through Friday, 8am-5pm EST).




Fairfield Garden Hose Bin Instructions Model # 5858

MIS045 r2



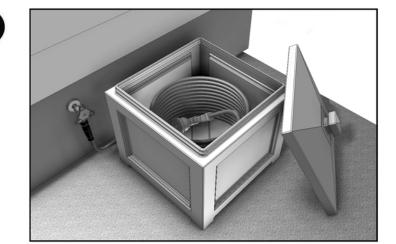
Insert the female end of the garden hose through the hole in the side of the bin.



2

3

Leave enough extra hose so you can move the bin around after the hose is attached to the spigot.



Place the hose bin in the desired location and coil up the garden hose inside.

