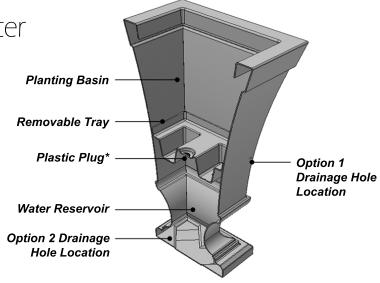






Polyresin Planter Indoor/Outdoor Use **UV** Protected Shock Resistant



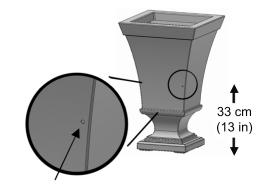
* The plastic plug is placed in the centre of the tray to seal a vent hole from the manufacturing process. There is no need to remove this plug.

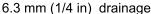
GENERAL INFORMATION:

- Molded from durable, all-weather polyethylene
- Drill drainage holes when using planters outdoors
- For added stability fill inner cavity crushed stone
- Rinse clean with a garden hose; for a deeper clean, use a power washer

OPTION #1 WATER RESERVOIR FEATURE

Drill a 6.3 mm (1/4 in) diameter hole 33 cm (13 in) up from the bottom of the planter. A divot marks the location as shown below. The overflow helps maintain ideal water levels and avoid oversaturation of the soil.

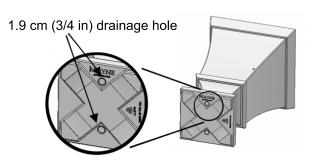






OPTION #2: **CONTAINER PLANTER**

To use the planter as a regular container planter, simply drill two holes in the bottom of the planter to allow for drainage. This option is also recommended when inserting potted plants.







For customer service inquiries email customerservice@gomayne.com or call toll free at 866-363-8834 (available Monday through Friday, 8am-5pm EST).